



Pump specifications:

Type	.BA100K D193
Max. flow	.190 m3/hour (836 US GPM)
Max. pressure	.22 mwc (73 ft.)
Solids handling	
Impeller type	, ,
Priming system	•
Engine	
Emission standard	.Stage V
Canopy	.M10-18
Connections	
Sound level	.53 dB(A) at 10 m
Dry weight	

FEATURES

BA auto prime pump

The BA range of pumps has been designed with a clear focus on reliability, efficiency and durability. Featuring a 100% mechanical priming system, the BA series pumps quickly prime and re-prime, even from dry conditions. The heavy build style of both pump and canopy make the BA range perfect for use in the strenuous contractor market.

World-class performance

The BA range is built to be deployed on the most demanding dewatering and sewage bypassing applications. Using high efficiency pumps and state-of-the-art diesel engines, the pumps offer maximum performance at minimal cost, fully in-sync with the company philosophy of "Lowest cost of ownership".

Sustainability

- High efficiency pumps minimising fuel consumption
- Corrosion free hot dip galvanized canopy
- Corrosion free composite door panels
- 100% Oil-spill free priming system
- Fully bunded unit eliminating fuel/oil spills at all times

Complete package designed & built by BBA Pumps

- Complete in-house design & production
- Over 60 years of experience in the market
- Extensive testing facility in-house
- Contemporary & functional design
- Durable & eco-friendly materials
- Custom builds available

After sales service & product support

- Single supplier for parts, spares & accessories
- Dedicated customer help-desk (24h service)
- Dedicated service department in-house
- Global parts distribution network
- Optional global on-site servicing
- Extensive training options available (technical & commercial), on-site or in-house

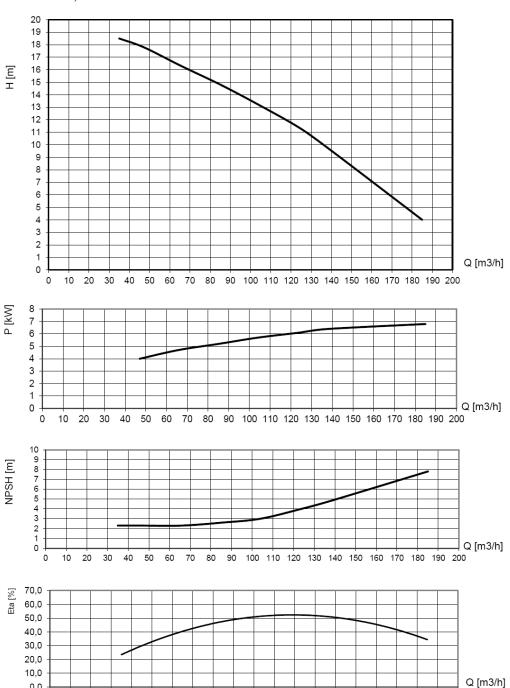


BABE-D-SA-03



Performance curves at 1700 rpm.

(measured with 6" connections)



Engine speed		Capacity Q in m³/h			Fuel consumption (BEP)	
rpm		40	80	120	150	l/h
1700	Н	18	15	12	8	1.8
1500	mwc	13	11	8	5	1.4
1300		10	7	4	-	1

10 20 30 40 50 60 70 80 90 100 110 120 130 140 150 160 170 180 190 200

The standard factory speed setting is 1500 rpm. please consult www.bbapumps.com for different speed curves.

BABE-D-SA-03 2

0,0



STANDARD TECHNICAL SPECIFICATIONS

BBA auto prime pump

Pump type.....BA100K D193

Max. flow (6" connections)...190 m³/hour (836 US GPM) Max. flow (4" connections)...150 m³/hour (660 US GPM)

Pump shaft......C45

Shaft sealing.....Mechanical seal tung/tung/viton



Pump type.....BBA MP50 Diaphragm pump

Air handling capacity50 m³/h (30 CFM) Max. vacuum8.5 m (29 inHg)

DriveToothed belt (continuous drive)

Float boxAluminium

Non return valveCast iron GG25

Check valve disc.....Buna-N

Engine

Engine brandHatz

Engine type......1D90Z electric start Power......6.9 kW (9.4 Hp)

Engine speed......Variable 1300 - 1700 RPM

Speed (factory standard) 1500 rpm Feature DriveOn®

Oil change interval......1500 running hours Fuel consumption227 g/kWh (at max load)

Displacement.......0,722 I (44cu.in.)

Number of cylinders.....1

Emission level.....Stage V

BBA dashboard LC20

- Auto start/stop system
- Two float switches included (10 m cable)
- Switch Manual-0-Auto
- Tachometer
- Hour counter
- Warning lights "oil and engine temperature"
- Warning light "auto stand-by"

Fuel system

- Composite fuel tank 220 Litres (58 US Gallon)
- Fuel tank cap Ø 60 mm
- Mechanical fuel gauge







Electrical system & safety features

- Nominal voltage 12 Volt
- Premium quality battery
- Low oil pressure shut down



BABE-D-SA-03 3



CANOPY M10-18

BBA super silent canopy

Canopy type......M10-18

Dimensions L x W x H1800 x 1050 x 1596 mm Dimensions L x W x H71 x 41.3 x 63 inch Basic frame......Hot dip galvanized Roof panels (hinged)Steel hot dip galvanised

Doors4 easy-access doors (lockable)

Grill and door panelsComposite ABS/ASA

Fuel tankPE net 220 ltr (58 US Gallon) Fuel tank autonomy120 hours (at 1700 rpm BEP)

Fuel tank cap60 mm (2.5 inch)

Forklift pockets Fitted with 2 forklift pockets Lifting point Fitted with single lifting point

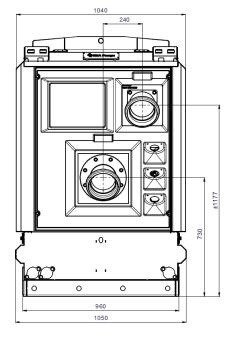
StackableCanopy is stackable

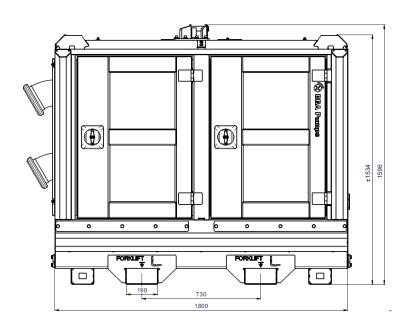
Connections.......Please consult "auxiliary items"
Oil drain pumpPlease consult "auxiliary items"
Exhaust systemFully integrated in the canopy

Documentation box.....BBA user manual and warranty book

BBA E-lift[©] system

The M10-18 canopy has been fitted with the BBA E-lift[©] system. By removing the roof panel, the pump and diesel engine as a whole can be removed from the canopy effortlessly allowing easy preventative maintenance on the pump and diesel engine. In addition, as the canopy is not fitted with padding or insulation materials, it can be cleaned quickly using a pressure washer.





Actual dimensions (in mm) may vary depending on selected quick couplings.



BABE-D-SA-03 4





Channel impeller GGG40 channel impeller, ductile iron, solids handling 82 mm.



Hatz DriveOn®

- -Large engine oil sump
- -Service interval 1500 hours
- -25% saving on engine oil
- -Ergonomic design



Easy inspectionOil glasses, drain valves and fill plugs are all easily accessible.



Large inspection covers
Easy access to float box,
impeller and non-return valve.



SafetyExtremely durable and lockable T-locks offering perfect grip.



4 Year limited warranty
The BBA limited warranty
covers years or operating
hours whichever occurs first.
For more details please
consult the BBA warranty
book.

Pictures used are for illustration purposes only.

BABE-D-SA-03 5



AUXILIARY ITEMS (configurable)

Discharge connections

Biodiai go comicoliono					
Art.nr.		Ø inch	Ø mm	Connection	
5080874	30° male (ball)	4	100	System C	
5080878	30° male (ball/lever)	4	100	System B	
5080879	30° female (cup)	4	100	System B	
5080877	30° male (ball)	6	150	System C	
5080881	30° male (ball/lever)	6	150	System B	
5080876	30° female (cup)	6	150	System B	



Suction connections

Ouction connections					
Art.nr.		Ø inch	Ø mm	Connection	
5080891	30° male (ball)	4	100	System C	
5080886	30° male (ball/lever)	4	100	System B	
5080885	30° female (cup)	4	150	System B	
5080887	30° male (ball)	6	150	System C	
5080890	30° male (ball/lever)	6 150 System B			
5080889	30° female (cup)	6	150	System B	



M10-23 Kit

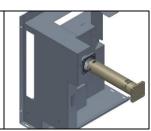
93050002	M10-23 Kit	<i>5</i> √
	- K0 Oil drain pump	
	- External fuel tank connections	
	- Battery isolator switch	***



Exhaust system

Exhaust module prepared for DPF/DOC

Future proof with the unique BBA Pumps exhaust module. Fitted as standard with a certified spark arrestor and fully prepared for installation of a diesel particulate filter & oxidation catalyst.



Environmental care

Diesel Particulate Filter & Oxidation Catalyst

- Fully integrated in the exhaust module
- Reduction of Particulate Matter, PM > 95%
- Reduction of Hydrocarbon, HC > 50% maximum 65%
- Reduction of Carbon Monoxide, CO > 70% maximum 90%
- VERT® Certified



BABE-D-SA-03

